EDS-G512E-8PoE-4GSFP Series

12G-port full gigabit PoE+ managed Ethernet switches



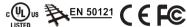
- > 8 10/100/1000BaseT(X) ports and 4 100/1000BaseSFP ports
- > 8 IEEE 802.3af and IEEE 802.3at PoE+ standard ports
 - 36-watt output per PoE+ port in high-power mode
 - Intelligent PoE power management functions
- > Operate with 240 watts full PoE+ loading at -40 to 75°C
- > Turbo Ring and Turbo Chain (recovery time < 20 ms @ 250 switches), RSTP/STP, and MSTP for network redundancy















: Introduction

The EDS-G512E-8PoE Series are full gigabit managed PoE+ Ethernet switches that come standard with 8 10/100/1000BaseT(X), 802.3af (PoE), and 802.3at (PoE+)-compliant Ethernet ports, and up to 4 fiber optic ports.

With the gigabit Ethernet PoE+ ports, it is perfect for high bandwidth PD device communications, such as IEEE 802.11n and IEEE 802.1ac wireless access points and high resolution GigE machine vision cameras for tolling systems. It can provide up to 30 watts of power per PoE+ port in standard mode and allow high power output of up to 36

watts for industrial heavy-duty PoE devices, such as weather-proof IP surveillance cameras with wipers/heaters, and rugged IP phones.

The EDS-G512E-8PoE Ethernet switches are highly versatile, and the SFP fiber ports can transmit data up to 120 km from the device to the control center with high EMI immunity. The Ethernet switches support a variety of management functions, including STP/RSTP, Turbo Ring, Turbo Chain, PoE power management, PoE device auto-checking, PoE power scheduling, IGMP, VLAN, QoS, RMON, bandwidth management, and port mirroring.

Features and Benefits

- Advanced PoE management function (PoE port setting, PD failure check, and PoE scheduling)
- IGMP snooping and GMRP for filtering multicast traffic
- Port-based VLAN, IEEE 802.1Q VLAN, and GVRP to ease network planning
- QoS (IEEE 802.1p/1Q) and TOS/DiffServ to increase determinism
- Port Trunking for optimum bandwidth utilization
- Command Line Interface (CLI) for quickly configuring major managed functions
- IPv6 Ready logo awarded (IPv6 Logo Committee certified)
- IEEE 1588 PTP V2 (Precision Time Protocol) for precise time synchronization of networks
- DHCP Option 82 for IP address assignment with different policies
- Support EtherNet/IP, PROFINET, and Modbus/TCP protocols for device management and monitoring

- Turbo Ring and Turbo Chain (recovery time < 20 ms @ 250 switches), RSTP/STP, and MSTP for network redundancy
- TACACS+, IEEE 802.1X, SNMPv3, HTTPS, and SSH to enhance network security
- Lock port function for blocking unauthorized access based on MAC
- SNMPv1/v2c/v3 for different levels of network management
- RMON for efficient network monitoring and proactive capability
- Bandwidth management to prevent unpredictable network status
- Port mirroring for online debugging
- Lock port function for blocking unauthorized access based on MAC address
- Automatic warning by exception through e-mail, relay output Features and Benefits
- ABC-02-USB (Automatic Backup Configurator) for system

Specifications

Technology

Standards:

IEEE 802.3af/at for Power-over-Ethernet

IEEE 802.3 for 10BaseT

IEEE 802.3u for 100BaseT(X) and 100BaseFX

IEEE 802.3ab for 1000BaseT(X)

IEEE 802.3z for 1000BaseX

IEEE 802.3x for Flow Control

IEEE 802.1D-2004 for Spanning Tree Protocol

IEEE 802.1w for Rapid STP

IEEE 802.1s for Multiple Spanning Tree Protocol

IEEE 802.1Q for VLAN Tagging

IEEE 802.1p for Class of Service

IEEE 802.1X for Authentication

IEEE 802.3ad for Port Trunk with LACP

Software Features

System Management: IPv4 and IPv6 Management, SNMP v1/v2c/v3, SNMPv3 Trap, Account Management

VLAN management: 802.1Q, Port-Based VLAN, GVRP Multicast Application: IGMP v1/v2/v3, GMRP

Redundant Protocols: STP, RSTP, MSTP, Turbo Ringv1, v2, Turbo

Chain, V-ON, Static Port Trunk, LACP

Security: RADIUS, Local Account Accessibility TACACS+, HTTPS/SSL,

SSH, Broadcast Storm Protection, Loop Protection

Diagnostics: LLDP, Port Mirror, Monitoring, SFP DDM, Syslog, RMON Time Management: SNTP, NTP Server/Client, IEEE 1588 PTP v1/v2 Industrial Protocols: EtherNet/IP, Modbus TCP, PROFINET IO

Switch Properties

Priority Queues: 4

Max. Number of VLANs: 256 VLAN ID Range: VID 1 to 4094

IGMP Groups: 2048 MAC Table Size: 8 K Packet Buffer Size: 1 Mbit Jumbo Frame Size: 9.6 KB



Interface

RJ45 Ports: 10/100/1000BaseT(X) auto negotiation speed

Fiber Ports: 100/1000BaseSFP slot

Console Port: USB-serial console (Type B connector)

Storage Port: USB storage (Type A connector for ABC-02-USB)
PoE Pinout: V+, V+, V-, V-, for pin 1, 2, 3, 6 (Endspan, MDI, Mode A)

DIP Switches: Turbo Ring, Master, Coupler, Reserve

Alarm Contact: 1 relay output with current carrying capacity of 1 A @

24 VDC

Digital Inputs: 1 input with the same ground, but electrically isolated from the electronics.

• +13 to +30 V for state "1"
• -30 to +3 V for state "0"
• Max. input current: 8 mA **Button:** Reset button

Power Requirements

Rated Voltage: 48 VDC, redundant dual inputs

Operating Voltage: 44 to 57 VDC Rated Current: 5.42 A @ 48 VDC

Power Consumption: Max. 20.07 W without PDs' consumption

Power Budget:

Max. 240 W for total PD consumption Max. 36 W for each PoE port **Overload Current Protection:** Present

Connection: 2 removable 4-contact terminal blocks

Reverse Polarity Protection: Present

Note: When selecting power supply, check the PD power consumption.

Physical Characteristics

Housing: Metal, IP30 protection

Dimensions: 79.2 x 135 x 137 mm (3.1 x 5.3 x 5.4 in)

Weight: 1540 g

Installation: DIN rail mounting, wall mounting (with optional kit)

Environmental Limits

Operating Temperature:

Standard Models: -10 to 60°C (14 to 140°F)
Wide Temp. Models: -40 to 75°C (-40 to 167°F)
Storage Temperature: -40 to 85°C (-40 to 185°F)
Ambient Relative Humidity: 5 to 95% (non-condensing)

Standards and Certifications

Safety: UL 508, EN60950-1 (LVD)

EMC: EN 61000-6-2 EMI: FCC Part 15B Class A

EMS:

IEC 61000-4-2 ESD: Contact: 4 kV; Air: 8 kV IEC 61000-4-3 RS: 80MHz to 1GHz 10 V/m IEC 61000-4-4 EFT: Power 2 kV; Signal 1 kV IEC 61000-4-5 Surge: Power 2 kV; Signal: 1 kV

IEC 61000-4-6 CS: Signal: 1 kV

IEC 61000-4-8 IEEE 1613

Rail Traffic: EN 50121-4 Shock: IEC 60068-2-27 Freefall: IEC 60068-2-32 Vibration: IEC 60068-2-6

Note: Please check Moxa's website for the most up-to-date certification status.

MTBF (mean time between failures)

Time: 361.368 hrs.

Database: Telcordia (Bellcore), GB

Warranty

Warranty Period: 5 years

Details: See www.moxa.com/warranty

Dimensions Unit: mm (inch) 137(5.4) 20(0.8) 20(0.8) 18(0.7

Ordering Information

Availab	le Models	Port Int	erface	
Standard Temperature (-10 to 60°C)			100/1000BaseSFP*	
EDS-G512E-8PoE-4GSFP	EDS-G512E-8PoE-4GSFP-T	8	4	

*Note: The EDS-G512E-8PoE series supports up to 4 100/1000BaseSFP slots. See page 4 and 5 for SFP-1G/1FE series Gigabit/Fast Ethernet SFP module product information.

Optional Accessories (can be purchased separately)

MXview: Moxa industrial network management software with 50, 100, 250, 500, 1000, or 2000 nodes

EDS-SNMP OPC Server Pro: OPC server software that works with all SNMP devices

ABC-02-USB: Configuration backup and restoration tool for managed Ethernet switches, 0 to 60°C operating temperature

DR-75-48/120-48: 75/120 W DIN-rail 48 VDC power supplies

DRP-240-48: 240 W DIN-rail 48 VDC power supplies **SDR-480P-48:** 480 W DIN-rail 48 VDC power supplies **WK-51-01:** Wall mount kit, 2 plates with 6 screws

RK-4U: 4U-high 19" rack mounting kit

- EDS-G512E-8PoE switch
- USB Cable: CBL-USBA/B-100
- Protective caps for unused ports
- Documentation and software CD
 Warranty card
- Warranty card
- Hardware installation guide (printed)



SFP-1FE Series

1-port Fast Ethernet SFP modules



- > IEEE 802.3u compliant
- > Differential PECL inputs and outputs
- > TTL signal detect indicator
- > Hot pluggable LC duplex connector
- > Class 1 laser product; complies with EN 60825-1





: Specifications

Optical Fiber

		Fast Ethernet								
	SFP-M	SFP-S	SFP-L							
Wavelength	1300 nm	1310 nm	1550 nm							
Max. TX	-8 dBm	0 dBm	0 dBm							
Min. TX	-18 dBm	-5 dBm	-5 dBm							
RX Sensitivity	-34 dBm	-34 dBm	-34 dBm							
Link Budget	26 dB	29 dB	29 dB							
Typical Distance	4 km ^a	40 km ^b	80 km ^b							
Saturation	0 dBm	-3 dBm	-3 dBm							

- a. 50/125 μm or 62.5/125 μm , 800 MHz * km @ 1300 nm
- multi-mode fiber optic cable
- b. $9/125~\mu m$ single-mode fiber optic cable

Interface

Ethernet Ports: 1

Connectors: Duplex LC Connector **Environmental Limits**

Operating Temperature: -40 to 85°C (-40 to 185°F) Storage Temperature: -40 to 85°C (-40 to 185°F)

Ambient Relative Humidity: 5 to 95% (non-condensing)

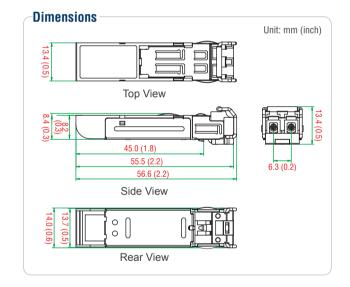
Standards and Certifications

Safety: UL 60950-1. TÜV Marine: DNV, GL, LR, NK

Warranty

Warranty Period: 5 years

Details: See www.moxa.com/warranty



: Ordering Information

Available Models	Port Interface								
Wide Temperature	100BaseFX, Multi-mode,	100BaseFX, Single-mode,	100BaseFX, Single-mode,						
(-40 to 85°C)	LC Connector, 4 km	LC Connector, 40 km	LC Connector, 80 km						
SFP-1FEMLC-T	1	-	-						
SFP-1FESLC-T	-	1	-						
SFP-1FELLC-T	-	-	1						

Available Models

The SFP-1FE series modules can be used with the following products:

IM-G7000A-4GSFP, IM-G7000-4GSFP, ICS-G7826A/ G7828A series, ICS-G7826/G7828 series, ICS-G7526A/G7528A series, ICS-G7526/G7528 series, IKS-G6524A/G6824A series, IKS-G6524/G6824 series, IKS-6726A/6728A series, IKS-6726/6728 series, IM-6700A-8SFP, IM-6700-8SFP, EDS-611/619 series, EDS-G516E series, EDS-G512E series,

EDS-G509 series, EDS-510E series, EDS-G308-2SFP, EDS-210A series, IKS-6728A-8PoE series, IKS-6728-8PoE series, EDS-P510A-8PoE series, EDS-P510 series, PM-7200-8SFP, EDR-G903/G902 series, PT-7528 series, PT-G7509 series, PM-7500-2GTXSFP, PM-7500-4GTXSFP, EDS-518E series, EDS-G205-1GTXSFP series

- SFP-1FE module
- · Warranty card



SFP-1G Series

1-port Gigabit Ethernet SFP modules



- > IEEE 802.3z compliant
- > Differential LVPECL inputs and outputs
- > TTL signal detect indicator
- > Hot pluggable LC duplex connector
- > Class 1 laser product, complies with EN 60825-1





: Specifications

Optical Fiber

	Gigabit Ethernet													
	SFP-SX	SFP-LSX	SFP-LX	SFP-LH	SFP-LHX	SFP-ZX	SFP-EZX	SFP-EZX-120	SFP-10A	SFP-10B	SFP-20A	SFP-20B	SFP-40A	SFP-40B
Wavelength	850 nm	1310 nm	1310 nm	1310 nm	1310 nm	1550 nm	1550 nm	1550 nm	/	TX 1550 nm, RX 1310 nm	,		,	TX 1550 nm, RX 1310 nm
Max. TX	-4 dBm	-1 dBm	-3 dBm	-2 dBm	1 dBm	5 dBm	5 dBm	3 dBm	-3 dBm -2 dBm		2 dBm			
Min. TX	-9.5 dBm	-9 dBm	-9.5 dBm	-8 dBm	-4 dBm	0 dBm	0 dBm	-2 dBm	-9 dBm		-8 dBm		-3 dBm	
RX Sensitivity	-18 dBm	-19 dBm	-20 dBm	-23 dBm	-24 dBm	-24 dBm	-30 dBm	-33 dBm	-21 dBm		-23 dBm		-23 dBm	
Link Budget	8.5 dB	10 dB	10.5 dB	15 dB	20 dB	24 dB	30 dB	31 dB	12 dB 15 dB		dB	20 dB		
Typical Distance	550 m ^a	2 km ^b	10 km ^C	30 km ^C	40 km ^c	80 km ^C	110 km ^C	120 km ^C	10 km ^C		10 km ^C 20 km ^C		40 km ^C	
Saturation	0 dBm	-3 dBm	-3 dBm	-3 dBm	-3 dBm	-3 dBm	-3 dBm	-8 dBm	-1 dBm		-1 dBm -1 dBm		-1 c	IBm

- a. $50/125 \mu m$, 400 MHz-km or $62.5/125 \mu m$, 500 MHz-km @ 850 nm multi-mode fiber optic cable
- b. 62.5/125 µm, 750 MHz-km @ 1310 nm multi-mode fiber optic cable
- c. 9/125 µm single-mode fiber optic cable

Note: The actual communication distance depends on many factors, including connector loss, cable deployment, and the age of the cabling system. We recommend doing a link budget analysis and reserving a 3 dB margin for such factors.

Interface

Ethernet Ports: 1

Connectors: Duplex LC Connector or Simplex LC Connector (WDM-type only) Note: WDM-type SFP modules must be used in pairs (e.g., SFP-1G10ALC and SFP-1G10BLC)

Note: When connecting long distance SFP (SFP-ZX, EZX or EZX-120), please ensure at least 5 dB attenuation between both ends. Without attenuation, excessive optical power may damage the transeivers.

Environmental Limits

Operating Temperature:

Standard Models: 0 to 60°C (32 to 140°F) Wide Temp. Models: -40 to 85°C (-40 to 185°F) Storage Temperature: -40 to 85°C (-40 to 185°F) Ambient Relative Humidity: 5 to 95% (non-condensing)

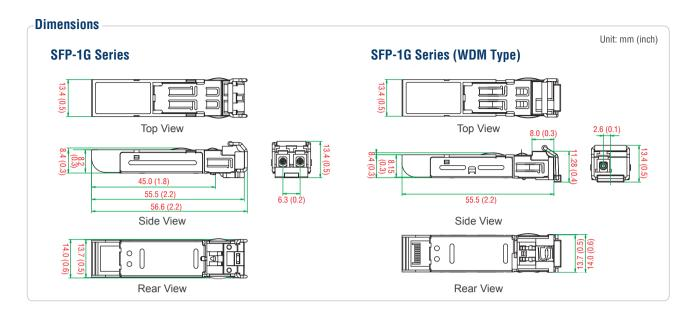
Standards and Certifications

Safety: UL 60950-1, TÜV Marine: DNV, GL, LR, NK

Warrantv

Warranty Period: 5 years

Details: See www.moxa.com/warranty



: Ordering Information

SFP Modules

Availab	le Models	Port Interface							
Standard Temperature (0 to 60°C)	Wide Temperature (-40 to 85°C)	1000BaseSX, LC Connector, 0.5 km	1000BaseLSX, LC Connector, 2 km	1000BaseLX, LC Connector, 10 km	1000BaseLH, LC Connector, 30 km	1000BaseLHX, LC Connector, 40 km	1000BaseZX, LC Connector, 80 km	1000BaseEZX, LC Connector, 110 km	1000BaseEZX, LC Connector, 120 km
SFP-1GSXLC	SFP-1GSXLC-T*	1	-	-	_	-	-	-	-
SFP-1GLSXLC	SFP-1GLSXLC-T	-	1	-	-	-	-	-	-
SFP-1GLXLC	SFP-1GLXLC-T	-	-	1	-	-	-	-	-
SFP-1GLHLC	SFP-1GLHLC-T	-	-	-	1	-	-	-	-
SFP-1GLHXLC	SFP-1GLHXLC-T	-	-	-	-	1	-	-	-
SFP-1GZXLC	SFP-1GZXLC-T	-	-	-	-	-	1	-	-
SFP-1GEZXLC	-	-	-	-	-	-	-	1	-
SFP-1GEZXLC-120	-	-	-	-	-	-	-	-	1

^{*}SFP-1GSXLC-T: -20 to 75°C operating temperature

WDM-type (BiDi) SFP Modules

Availab	Port Interface							
		1000BaseSFP, LC Connector, 10 km		1000Ba	aseSFP,	1000BaseSFP, LC Connector, 40 km		
Standard Temperature	Wide Temperature			LC Connec	ctor, 20 km			
(0 to 60°C)	(-40 to 85°C)	TX 1310 nm, TX 1550 nm,		TX 1310 nm,	TX 1310 nm, TX 1550 nm,		TX 1550 nm,	
		RX 1550 nm	RX 1310 nm	RX 1550 nm	RX 1310 nm	RX 1550 nm	RX 1310 nm	
SFP-1G10ALC	SFP-1G10ALC-T	1	-	-	-	-	-	
SFP-1G10BLC	SFP-1G10BLC-T	-	1	-	-	-	-	
SFP-1G20ALC	SFP-1G20ALC-T	-	-	1	-	-	-	
SFP-1G20BLC	SFP-1G20BLC-T	-	-	-	1	-	-	
SFP-1G40ALC	SFP-1G40ALC-T	-	-	-	-	1	-	
SFP-1G40BLC	SFP-1G40BLC-T	-	-	-	-	-	1	

Available Models

The SFP-1G series modules can be used with the following products:

ICS-G7850A/G7852A series, ICS-G7850/G7852 series, ICS-G7750A/G7752A series, ICS-G7750/G7752 series, IM-G7000A-4GSFP, IM-G7000-4GSFP, ICS-G7826A/G7828A series, ICS-G7826/G7828 series,

ICS-G7526A/G7528A series, ICS-G7526/G7528 series, IKS-G6524A/G6824A series, IKS-G6524/G6824 series,

IKS-6726A/6728A series, IKS-6726/6728 series, IM-2GSFP, EDS-611/619 series, EDS-G516E series, EDS-G512E series, EDS-G509 series, EDS-518A series, EDS-510A series, EDS-510E series, EDS-G308 series, EDS-210A series, IKS-6728A-8PoE series, IKS-6728-8PoE series, EDS-P510A-8PoE series, EDS-P510 series, EDS-G205A-4PoE series, PM-7200-2G/4G series, PM-7500-2G/4G series, PT-G7509 series, IMC-101G series, EDR-G903/G902 series, EDR-810 series, PT-7528 series, EDS-518E series, EDS-G205-1GTXSFP series

- SFP-1G module
- · Warranty card



SFP-1G Copper Series

1-port Gigabit Ethernet copper SFP modules



- > Compliant with IEEE 802.3,2002
- > Fixed 1000 BASE-T speed
- > Hot pluggable RJ45 connector
- > TTL signal detection (RX los)
- > RoHS compliant and lead free





: Specifications

Interface

Gigabit Ethernet Ports: 1

Connectors: RJ45

The port can not be used for Turbo Ring v1, Turbo Ring v2, and Turbo Chain.

Power Requirements

Input Voltage: Single 3.3VDC power supply Power: 10.5 W under typical operation

Environmental Limits

Operating Temperature: -40 to 75°C (-40 to 167°F) Storage Temperature: -40 to 85°C (-40 to 185°F) Ambient Relative Humidity: 5 to 95% (non-condensing)

Standards and Certifications

Safety: CE,FCC, UL, TUV 60950-1

Warranty

Warranty Period: 5 years

Details: See www.moxa.com/warranty

Dimensions Unit: mm (inch) 70.20 (2.76) Top View 2.55 (0.10) 4.20 22.7 (0.89) 47.50 (1.87) Side View 37.15 (1.46) 43.00 (1.69) Rear View

: Ordering Information

Available Models

SFP-1GTXRJ45-T: SFP module with fixed 1000BaseT port. RJ45 connector, -40 to 75°C operating temperature The SFP-1G Copper series modules can be used with the following products:

ICS-G7850A/G7852A series, ICS-G7850/G7852 series, ICS-G7750A/G7752A series, ICS-G7750/G7752 series, ICS-G7826A/G7828A series, ICS-G7826/G7828 series, ICS-G7526A/G7528A series, ICS-G7526/G7528 series, IKS-G6524A/ G6824A series, IKS-G6524/G6824 series, EDS-G516E series, EDS-G512E series, EDS-G308 series, EDS-210A series. EDS-G205A-4PoE series. PT-7528 series

- SFP-1G copper module
- Warranty card